Plans and Reports 5/2010

Activity plan for 2010 - Risk assessments

Statistics Norway

Plans and Reports In this series, documents of an institutional nature and notes with a certain official character are published.

© Statistics Norway, March 2010 When using material from this publication, Statistics Norway shall be quoted as the source.

Print: Statistics Norway

Preface

Activity plan 2010. Risk assessments presents overarching risk assessments associated with the Activity plan and main initiatives in 2010. Priorities and initiatives for the work in 2010 have been compiled in the publication Activity plan 2010 Statistics Norway. A publication dedicated to internal budget allocation is also in preparation.

Activity plans for each of Statistics Norway's departments are also available, along with risk assessments for individual areas.

Oslo, 17. February 2010

Frøydis Langmark Chair of the Board

Øystein Olsen Director General

Contents

Pref	ace	
Contents		4
Risk	assessment for Statistics Norway 2010	6
	Statistics production	
1.2.	Statistics production as a whole Securities marked statistics	
1.3. 1.4.	Input data system for banks and financial institutions Population and housing census 2011	
1.5.	Agricultural census 2010	
2.	New ssb.no	
3.	ICT	21
4.	Financial management	23
5.	Purchasing	
6.	Security	27

Risk assessment for Statistics Norway 2010

Statistics Norway's primary aim is to meet society's need for official statistics and compile key analyses based on these statistics.

Achieving this aim is dependent on a number of factors, such as effective statistics production, quality, and society's confidence in Statistics Norway being objective and not misusing data. These conditions are summarised in the European guidelines on statistics. Consideration to quality in all areas is also highlighted in Statistics Norway's central strategy documents and plans.

The following key factors are important to Statistics Norway's activity:

- Effective and quality assured statistics production and research
- Effective dissemination solutions
- Effective ICT systems
- Effective financial management
- Effective purchasing routines
- Effective personnel management
- Effective security routines

Statistics production and research are core activities in Statistics Norway, but the other factors are also crucial to our success. Some of these will therefore be included as critical success factors in the risk assessment of core activity. However, these still need to be considered separately in order to facilitate a more detailed follow up where required. Effective and relevant expertise is vital to our success in all areas, and will therefore also be included in most of Statistics Norway's risk assessments.

Risk assessments have been undertaken of the statistics production, development of the new ssb.no, ICT, financial management, purchasing and security. A more detailed risk assessment has also been carried out in connection with the ICT solutions for parts of the financial statistics that were transferred from Central Bank of Norway to Statistics Norway. Further assessments are available for the Population and housing census 2011 and the Agricultural census 2010.

1 Statistics production

1.1 *Statistics production in general* Risk of inadequate expertise, deficiencies in financing/user-financed assignments, problems with ICT systems, organisation/cooperation and data access

Sub-areas

1.2 Securities statistics

Risk of operational stoppages on old systems, data-entry omissions1.3. *Input data system for banks and financial institutions*

- Risk associated with the system using software that Statistics Norway is not qualified in
- 1.4 *Population and housing census 2011* Risk of the quality of data on dwelling addresses, housing and employment being sub-standard
- 1.5 *Agricultural census 2010* Risk of incomplete dissemination solution (see ssb.no), lack of access to new administrative data, loss of expertise, sub-standard quality with regard to question formulation and reporting solutions
- 2 Dissemination new ssb.no

Risk of incomplete technical solutions, lack of resources, incomplete content development, information architecture, coordination and management, in addition to inadequate publishing routines

3 *ICT*

Risk of lack of expertise, undocumented old systems, underestimated projects and lack of resources in association with the balance between project work and operational tasks, in addition to a lack of adherence to management model

4 Financial management

Risk of insufficient expertise and staffing, accounting errors, inadequate routines, missing information and failure to meet deadlines

5 Purchasing

Risk of breach of regulations, irregularities, bad contracts and a lack of purchasing expertise

6 Security

Risk of inadequate information security, data security, crises, fire, burglary and lack of security expertise

The main features of the risk assessments are summarised in a template, in addition to a risk map according to the Government Agency for Financial Management's system. The template contains a column with a description and explanation of risk, a column for the ranking given in the risk map and a column for remarks on initiatives and follow-up of any previous initiatives. Changes in the risk profile in relation to assessments for 2009 are indicated with arrows in the risk map.

Some initiatives are linked to specific projects. In cases where such projects have an approved project plan, the completion date is given in this column. Completion dates for initiatives that are linked to key development projects such as the Population and housing census 2011, the Agricultural census 2010 and the new ssb.no due for completion in 2010, are governed by the progress of these projects. Persons responsible are indicated in the project plans.

Most of the initiatives are permanent, and this is implied for the initiatives with no completion date. The departmental directors are responsible for the initiatives in the individual subject areas. For statistics production as a whole, this applies to all departmental directors in statistics-related areas, while the IT director is responsible for ICT-related initiatives in all departments.

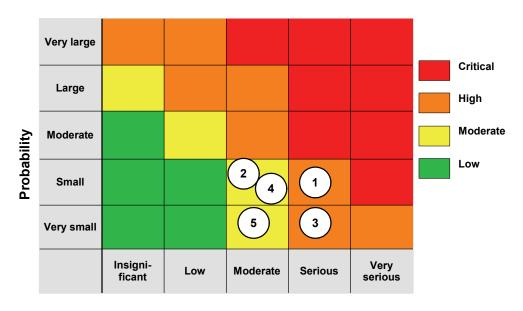
1. Statistics production

1.1. Statistics production as a whole

Goal: To maintain the ongoing production and dissemination of statistics with a level of quality that is at least equal to the current level.

	D: 1	- 1	
	Risk	Level	Initiative/follow-up
1	 Expertise ➢ Risk of lack of capacity with regard to necessary expertise Particularly applies to expertise linked to ICT systems, such as JAVA expertise related to development and expertise in the operation of some older systems, such as the systems for statistics that were transferred from Central Bank of Norway. See separate risk assessments for ICT and for some of these systems. 	High	 a. Follow-up of expertise strategy, with recruitment initiative at universities and university colleges, and training of new employees b. Standardisation that will make Statistics Norway less vulnerable with regard to expertise, is stimulated through portfolio management Recruitment initiatives have reduced the need for new employees, but this has not had an effect on the expertise situation to date (see below).
2	 ▶ Risk of deficiencies in financing, particularly in relation to user-financed assignments The budget for assignment revenues in 2010 is on a par with 2008 and 2009, but below the level of 2007. In addition, salary costs have increased more than estimated. 	Moderate	 a. Vacant posts shall primarily be filled by internal restructuring. External job announcements must be approved by the Director General. This and other special initiatives were implemented in autumn 2009 after a projection that showed a negative deviation in relation to the budget. This has resulted in the accounts as a whole (items 01 and 21) showing a positive development in the second half of 2009. The initiatives are assessed on an ongoing basis to ensure they do not conflict with other goals, such as those relating to expertise.

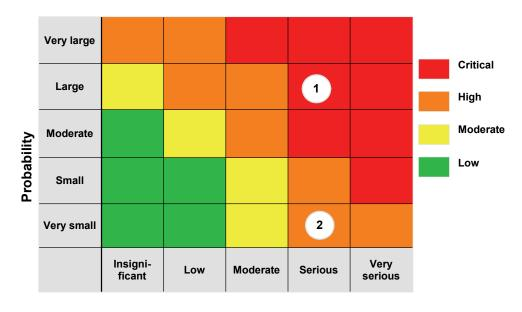
3	 ICT systems ➢ Risk of breakdown in ICT systems 	High	 a. Standardisation. Own initiatives linked to the financial statistics that were transferred from Central Bank of Norway. See separate risk assessment. Ongoing projects will eventually improve the situation and reduce the risk to an acceptable level.
4	Organisation and cooperation➢ Risk of inexpedient organisation	Moderate	New management model for ICT: service level agreements (SLA) and portfolio management Completion date for SLAs: all SLAs shall be signed by 30.06 2010.
5	Data access➢ Risk of failure in access to data	Moderate	a. Close cooperation with register owners and the Data Inspectorateb. Initiatives to reduce the response burden



1.2. Securities marked statistics

- *Goal:* To develop and present coherent securities market statistics that are in line with central international statistics standards, and which are a good source for the national accounts/balance of payments.
- *Change:* Compared to the risk profile in 2009, the risk of a lack of back-up in the production of securities statistics has been reduced.

	Risk	Level	Initiative/follow-up
1	 ICT systems ➢ Risk of insufficient maintenance of ICT systems Lack of maintenance and repairs to or delays in introducing new systems can lead to operational stoppages for a number of the securities statistics, and the worst case scenario is that data is not delivered on time. Current solutions, which were transferred from the Central Bank of Norway, use software that Statistics Norway does not support and has limited expertise in. 	Critical	 a. The programming of a new technical solution for securities statistics was initiated in 2009. Part of this will replace the current system for statistics from the Norwegian Central Securities Depository. Completion date: 31.03.2010 b. Solution to replace the current solution for depository and fund statistics. Completion date: 30.06.2011 c. Adequate expertise in the old systems is ensured internally and/or externally. In 2009, external assistance had to be sought on one occasion in order to keep the systems operational. Completion date: To be safeguarded until initiatives a and b are in place
2	 Reporting Risk of deficiencies in the supply of third party information The securities statistics are largely based on third party information. Incomplete delivery of such data from some major respondents could therefore have serious consequences for the statistics, since the alternative, i.e. direct reporting, is not possible in practice due to the scope and resources this will require. 	High	a. Close cooperation with the individual respondent on format and delivery



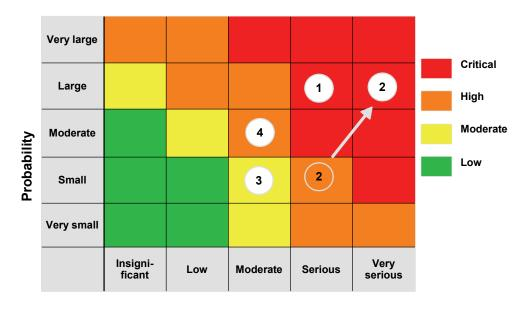
1.3. Input data system for banks and financial institutions

Goal: To receive data of good quality from banks and financial institutions for use in the national accounts, macro indicators and publishing in Statistics Norway, and for the ongoing supervision of the financial institutions by the Financial Supervisory Authority of Norway.

Change: Risk linked to the system's vulnerability to changes in infrastructure has been raised from high to critical.

		1		
	Risk	Level	Ini	tiative/follow-up
1	 Technical changes ➢ Risk of lack of maintenance and possibility of technical changes 	Critical	a.	The long-term solution is a new system, see comments below the table.
	The system was transferred from Central Bank of Norway and uses software that Statistics Norway does not support or have expertise in. Only a very limited number of staff have		b.	Obtain a new external consultant or such like who can maintain the system.
	the expertise to make changes, and the maintenance is currently dependent on an external consultant who has terminated his agreement with Statistics Norway.		c.	Initiatives for obtaining and maintaining an overview of any new technical needs in the current system, until the new system has been implemented.
2	 Changes to infrastructure Risk of the system being unable to support changes in Statistics Norway's ICT infrastructure 	Critical	a.	Ensure that the section responsible is given sufficient information on changes in
	The system is vulnerable to changes in infrastructure outside the system, e.g. when replacing the e-mail server and operating system, because none of the necessary software upgrades etc. have been installed.			Statistics Norway's infrastructure that can affect the system
	This risk has been raised. In 2009, the system was out of operation for periods, partly because the section responsible was not familiar with the changes in infrastructure, such as a new firewall.			
3	 Client program ➢ Risk of problems when using client program 	Moderate	a.	Document and convey changes to the respondents
	The input data solution is based on a client program that is downloaded by the respondents, and is vulnerable to changes since changes require the user to have a certain degree of technical expertise.		b.	Phase out client program in a new technical solution
4	 Reporting ➢ Risk of problems with the systems due to changes in the reporting 	High	a.	The new system that is developed must be robust in relation to changes in the data
	Frequent changes and new requirements for reporting from banks and financial institutions require a robust system that supports changes.			structure

The initiatives in the table are mainly short term pending the development of a new system, which is the most important initiative for reducing all the risks in the long term. The InnFin project has been initiated in order to establish a new system that will use Altinn II as a portal. The project is likely to be a pilot for establishing a framework solution for receiving large volumes of data/file extractions in Statistics Norway. At the start of 2010, the project awaits approval to progress from the planning stage to the development stage in Statistics Norway's prioritising of development projects (portfolio management).

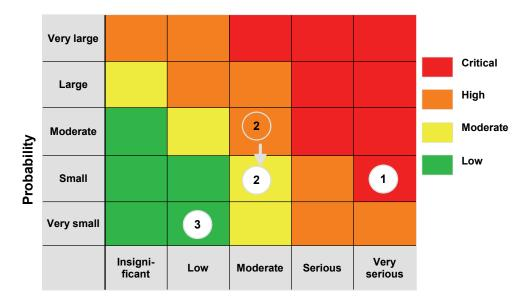


1.4. Population and housing census 2011

Goal: To assemble and present data for the Population and housing census 2011 that meets international and national requirements, bearing in mind that the census is solely based on register data.

Change: Risk of sub-standard quality housing data has been reduced from high to moderate (but no change with regard to the risk of poor quality dwelling addresses).

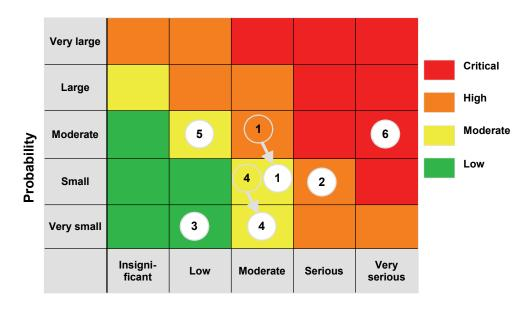
	Risk	Level	Initiative/follow-up
1	Dwelling addresses ➤ Risk of poor quality dwelling addresses	Critical	 a. Follow-up of cooperation with the Norwegian Tax Administration and the Norwegian Mapping Authority b. Support from the Ministry of Finance to set targets for coverage c. Initiative to make it obligatory to include dwelling numbers on relocation notices d. Convey information on dwelling numbers and stimulate increased use e. Utilise supplementary data sources and imputation in order to improve the quality of data for use in statistics Special initiatives (particularly in Oslo and Bergen) improved the quality in 2009.
2	 Housing data ➢ Risk of poor quality housing data 	Moderate	 a. Follow-up of the Norwegian Mapping Authority b. Data that is difficult to obtain is estimated from other sources c. Good dwelling addresses improve the quality of data on the residents, see initiative under 1 d. Utilise supplementary data sources and imputation (for use in statistics)
3	 Employment data ➢ Risk of poor quality employment data 	Low	 a. Statistics Norway is clear in its requirements in consultations b. Back-up solutions to be discussed if the quality of register data is sub-standard



1.5. Agricultural census 2010

- *Goal:* Conduct the Agricultural census 2010 with a satisfactory level of quality, and publish preliminary figures by the end of the year.
- *Change:* Compared with assessments carried out in 2009, the probability and thereby the risk of lack of expertise and poor question formulations in the survey have been reduced to moderate.

1	Risk	Level	Initiative/follow-up
1	Expertise ➤ Risk linked to	Moderate	a. Documentation c. Use standard solutions, for data
	dependency on key		c. Use standard solutions, for data audits for instance
	personnel		d. Ensure that several members of staff
	1		know the routines
			e. Information
			Documentation, information and
			establishing back-up, together with the
			probability that the loss of key personnel
			is now regarded as reduced, has led to
			the risk here being reduced from high to
			moderate in the past year.
2	Data quality	High	a. Effective planning and mapping
	Risk of lack of		b. Good contact and agreements with
	access to good		register holders
	quality register data		
	This can lead to		
	registers planned for		
	use not being used. Late		
	arrival of data can also		
3	be problematic. Reporting solutions	Low	a. Thorough planning and testing
5	 Risk of data not 	LOW	b. Use existing and known solutions
	arriving when it		c. Establish good guidelines
	should, and		
	containing errors		
4	Question formulations	Moderate	a. Use the experiences from the pilot
	Risk of poor		survey
	question		b. Use available question expertise in
	formulations		Statistics Norway
	resulting in insufficient answers		c. Test any new questions
5	Non-response	Moderate	a. Make the utility value of the census
	Risk of non-		known
	response in the		b. Simple questionnaires
	survey		c. Questionnaire accessible in various channels
			channels
6	Dissemination solution	Critical	a. Planning
	Risk of new ssb.no		b. Ensure access to resourcesc. Test solutions
	and the associated production routines		c. Test solutionsd. Cooperate with dissemination
	not being ready		expertise
	not obing ioudy		

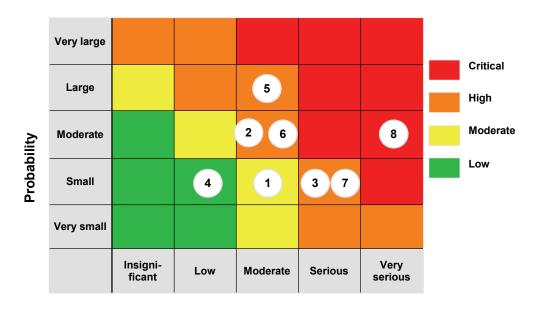


2. New ssb.no

Goal: To develop ssb.no with a new user interface, revised and user-friendly structure, new services for broad dissemination and new publishing solutions.

	Risk	Level	Init	tiative/follow-up
1	 Management ➢ Risk of inadequate project management Project owner and project manager's ability to make decisions based on a holistic approach to solutions and processes 	Moderate	a. b. c.	Regular meetings in the project organisation (steering group, project group etc.) Portfolio management ensures prioritisation in relation to other projects Important decisions in the directors' weekly meeting
2	Coordination ➤ Risk of inadequate coordination Many people will be involved and will work on defined areas, and the need for coordination is growing. The project has increased from 1 man-year in 2007, via 5 man-years in 2008 to 11 man-years in 2009. There will be a further increase in the number involved in 2010, in addition to more external consultants.	High	a. b. c.	Prototyping Use of wiki tool for knowledge sharing Daily coordination meetings in the teams, and weekly coordination meetings between the teams
3	 Resources ➢ Risk of lack of access to resources In addition to extra resources of NOK 14.3 million in 2010, the project requires a considerable in-house effort, which also applies to Statistics Norway's subject areas when the publishing solutions are reorganised. 	High	a. b.	Regular follow-up meetings with all affected parties Clarify the consequences of using Scrum methodology: resources involved will only be able to work on ssb.no during certain periods
4	 User needs ➢ Risk of user needs not being given enough consideration in the efforts aimed at the information architecture 	Low	a. b. c.	User testing Piloting Users/business resources take part directly in the development teams
5	 Conversion ➢ Risk of the conversion of content from the current ssb.no to the new ssb.no causing disruptions or loss of quality The aim of the project is to devise a 	High	a. b.	Initiate the <i>conversion</i> sub-project so that the conversion work can start in good time Use the reference group subject areas as

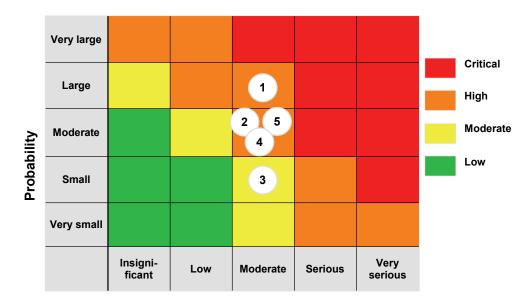
	solution that supports previously published content, as well as content published after the launch date.		c.	test users Training in new publishing tools
6	 Publishing routines ➢ Risk of problems linked to the introduction of new publishing routines 	High	b.	Regular work seminars with the reference group Good documentation Training
7	 Technical solutions in general ➢ Risk of problems linked to the introduction of new technical solutions, such as CMS (Content Manager System) 	High	b.	Building expertise, partly by means of external consultants Identify the need for different source systems such as the Statistics Register, publication database, subject database etc. in conjunction with other systems aimed at covering related needs
8	 Technical solutions in general ➢ Risk of insufficient integration of the statistics bank in the new ssb.no. The statistics bank is designed to automatically provide key figure tables and/or graphs in ssb.no or external websites. 	Critical	b. с.	Close follow-up of Scrumteam for statistics bank-related tasks Strengthen this team with technical resources, both internally and externally Provide business resources in order to be involved in specifying solutions, testing and documenting



3. ICT

- Goal: Satisfactory ICT infrastructure in Statistics Norway
- *Change:* Compared with the risk assessment carried out in January 2009, there is no change to the risk profile, but the critical success factors were redefined as a result of a review. The initiatives that were initiated are either complete or included in the assessment for 2010.

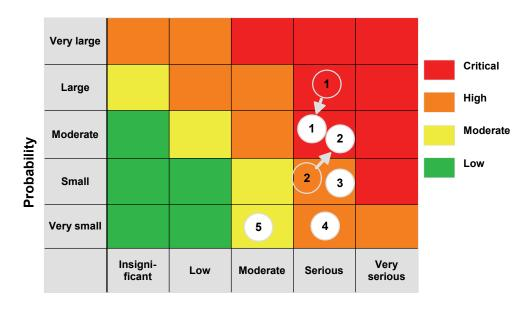
	n: 1	T 1	T '.' .' /C 11
1	Risk	Level	Initiative/follow-up
1	Skills gap	High	a. Carry out training
	Risk of gap in skills between what		initiatives
	is needed to master "old" systems		b. Outsource external
	and what is needed to master the		assistance
	new systems		
2	Underestimated projects	High	a. Use the planning expertise
2	 Risk of the development work 	mgn	available
	being underestimated		b. Follow-up the delivery,
	· · · · · · · · · · · · · · · · · · ·		and obtain an overview of
	Experience shows that the ICT		any overruns as soon as
	work in development projects is		possible
	often underestimated. Keeping		c. Portfolio management of
	developers in projects for longer		projects has been introduced
	than planned can delay both the		to improve prioritisation and
	administration and other projects.		follow-up
3	Operation vs. development	Moderate	a. Shield personnel from
	Risk of operational tasks		administration in periods
	affecting the development		b. Have back-up for all
	work		administration jobs, so that
			more personnel can resolve
	Many members of staff are		the same tasks. SLAs are
	involved in both administration		being prepared for these
	and project work. Administration		tasks.
	often needs to be given priority,		See above on portfolio
	and this can delay projects.		management.
4	Documentation	High	a. Standardise systems
	 Risk of insufficient expertise 	8	b. Aim to have overlapping
	in undocumented old systems		expertise in all areas
	, ,		1
	Many systems are old,		Document the work we do
	undocumented and we have		on systems that will not be
	insufficient expertise in them		phased out straight away.
	since the departments have made		
	themselves dependent on a single		
	member of staff.		
5	Management model	High	a. Review and follow up
	Risk of lack of adherence to		roles and tasks for section
	management model		and resource group managers
	Descibility of comm		b. Follow up and adapt SLA.
	Possibility of unnecessary		c. Motivate the staff in
	bureaucracy, but also possibility		relation to the model
	of bypassing the intention of the		
	management model, resulting in a		
	lack of prioritisation and use of resources across the main		
	priorities.		



4. Financial management

- Goal: Reliable and clear financial management
- *Change:* Risk of extra work in Statistics Norway due to lack of capacity in the Government Agency for Financial Management has been increased from high to critical. Risk of insufficient expertise and staffing is still regarded as critical, but the probability of failure in this area has been reduced from large to moderate.

	Risk	Level	Initiative/follow-up
1	 Expertise and staffing Risk of insufficient expertise and staffing 	Critical	 a. Continue to focus on skills development and working environment After the reorganisation in 2009 and new appointments, the probability of failure in this area has been reduced from large to moderate.
2	 Errors Risk of errors and poor solutions in Statistics Norway due to lack of capacity in the Government Agency for Financial Management Risk of errors after reorganisation in Statistics Norway Personnel/wages and financial management were placed in different departments in the reorganisation. 	Critical	 a. Continued close follow-up and cooperation with the Government Agency for Financial Management and other national bodies b. Close cooperation with personnel/wages, with regular meetings for reconciliation, development etc.
3	Routines	High	a. Maintain routine
	Risk of tasks being carried		descriptions
	out incorrectly or not at all as a result of inadequate routines, or routines not being followed		b. Remind personnel that routines must be followed
4	Information	High	a. Good information internally
	 Risk of tasks being carried out incorrectly as a result of a lack of information Risk of incomplete information after reorganisation in Statistics Norway 		 in the financial administration and in Statistics Norway in general, partly through use of the intranet b. Close cooperation with personnel/wages as in point 2
5	Deadlines	Moderate	The initiatives above also cover
	 Risk of reporting deadlines not being met 		this point.



5. Purchasing

Goal: The purchasing work shall be carried out effectively in accordance with public procurement regulations and Statistics Norway's purchasing policy.

	Risk	Level	Initiative/follow-up
1	 Regulations ▶ 1.1 Risk of the regulations not being adhered to 	High	a. Follow up Statistics Norway's purchasing strategy
	 This can result in disorder in procurement issues. It can harm Statistics Norway's reputation in general, and in the supplier market in particular. Statistics Norway can be reported to KOFA and receive comments from the Office of the Auditor General of Norway. ▶ 1.2 Risk of irregularities: gross breach of regulations with intent 	Mode rate	 b. Procurements are carried out centrally by qualified buyers or under their guidance. Legal practitioners carry out quality assurance. c. Routines and internal controls, including approval of purchases and contracts by additional parties Statistics Norway has devised a purchasing strategy that supports the attitudes for consistent use of the regulations.
2	Agreements ➤ Risk of poor agreements whereby the required goods/service cannot be obtained at a reasonable price, quickly and with a sufficient quality	High	 a. More resources are being earmarked to devise requirement specifications in connection with competitive tendering and the evaluation and follow-up of agreements. b. Statistics Norway's own agreements or the central government's standard agreements are used in preference to supplier agreements. c. Consider whether the legal practitioners should get involved and make checks here Information on purchasing is made available to everyone who needs it in Statistics Norway.
3	 Expertise ➤ Risk of poor purchasing expertise resulting in wasting resources and poor purchasing quality 	High	 a. Execution of procurements is carried out centrally by means of electronic tools b. Sufficient resources for planning, follow-up and updates



6. Security

- Goal: Satisfactory security in Statistics Norway
- *Change:* Compared to the risk profile in 2009, the risk of insufficient security expertise has been reduced from critical to high (small probability and serious consequence). This also applies to the risk of insufficient data security, while the probability of a security crisis is now considered to be very small (small in 2009).

	Risk	Level	Initiative/follow-up
1	 Information security ➢ Risk of insufficient information security This applies to the inadvertent distribution of sensitive information (including to the media), disloyalty and theft of equipment containing sensitive information (PCs, memory sticks, telephones etc.). 	Critical	 a. Improve systems for processing sensitive information, cf. introduction of Secure infrastructure Completion date: the project is included in the portfolio, but has been temporarily postponed
			 b. Consider alternatives to storing personal sensitive data with personal ID numbers c. Ongoing control that the need-to-know principle is being adhered to for access permissions
			The Secure infrastructure project has unfortunately been postponed due to portfolio priorities.
2	Data security ➤ Risk of insufficient data security This applies to serious viruses, hacking, changes to data in external web services, loss of internal ICT infrastructure and loss of Internet access via web servers.	High	 a. Introduction of secure infrastructure b. Regular updating of program/infrastructure linked to security c. Regular logging of employees' use of critical systems d. Regular review of logs and monitoring of traffic.
3	 Security crises ➢ Risk of the organisation not being well enough prepared for security crises 	High	 a. Regular review and updating of the security plans (emergency plans, security handbook etc.) b. Regular security exercises Completion date: an exercise will be carried out by the end of 2010 The risk is considered to be reduced somewhat since the plans were subject to a comprehensive update in 2009.

4	Fire	High	a. Use a security firm
	Risk of extensive fire		b. Improve the expertise of
			staff
			c. Regular fire exercises
			_
			The information on the
			intranet has been improved
			and is more easily accessible.
5	Break-ins	Low	a. Follow up the systems for
	Break-ins with the theft of		access, locks and alarms
	material goods without access to		
	sensitive data		
6	Expertise	High	a. Training course for new
	 Risk of insufficient expertise 		employees
			b. Information on the intranet
			c. Information at departmental
	This primarily applies to insufficient		meetings
	expertise in security among		-
	personnel, both in order to avoid		An obligatory e-learning
	breaches of security and to follow up		course has been completed,
	any such breaches.		with sessions that were
	-		accessible via e-mail. This is
			considered to have improved
			the security expertise.

